

ATP400













mastermover.com

Features & Benefits

AT Pusher ATP400



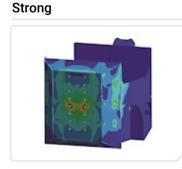
ATP400

ATP400 is designed to push wheeled loads, even if the floor surface is less than perfect.

Battery

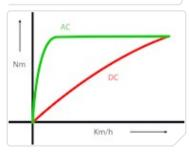


- Interchangeable batteries
 Maintenance-free
- Battery monitoring system



- FEA tested steel chassis
 Impact resistant headset
- Steel souplings

Powerful



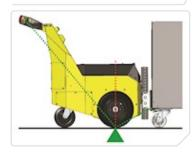
- AC drive motor
- Up to 80,000 kg rails load capacity
- High-torque gearbox

Safety



Self-levelling support castor
Two speed selector switch
Emergency stop button

Traction



- Leveraged weight transfer
 Controlled start acceleration
- industrial pneumatic drive wheels





Technical data

AT Pusher ATP400

Identification	/
Recommended load weight- Castors	5000 kg
Recommended load weight- Rails	80000 kg
Machine weight including battery	350 kg
Drive type	Electric AC
Drive wheel type	Rubber - pneumatic
Parking brake	Electromagnetic
Standard machine speed	2 km/h
IP rating for the machine	IP44

Battery options

Battery pack - sealed - 102Ah 24V - interchangeble	
Battery pack - sealed - 119Ah 24V- interchangeable	

Charging option

Charger - external - 15A 24V - 85V-265V

Option - wireless control handset	
Option - flashing safety light and motion bleeper	
Option - wheel protectors	
Option - two speed selector switch	
Male coupling	
Male coupling	
Coupling - male - height adjustable box	
Coupling - male - height adjustable box	
Coupling - male - height adjustable box Coupling - height adjustable push plate - 90° (L shaped)	
Male coupling Coupling - male - height adjustable box Coupling - height adjustable push plate - 90° (L shaped) Coupling - height adjustable push plate Coupling - York	

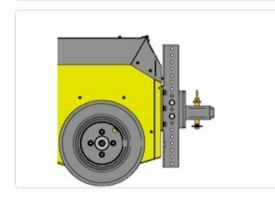
Female coupling

Coupling - female - box

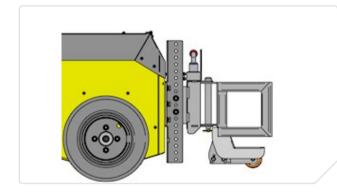
Coupling options

AT Pusher ATP400

Z40-00601 Coupling - male - height adjustable box

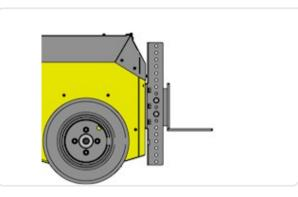


Z40-00604 Coupling - York

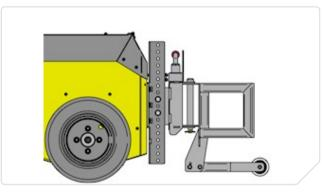


Z40-00602

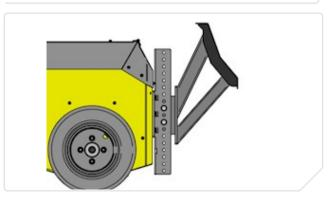
Coupling - height adjustable push plate - 90° (L sha...



Z40-00605 Coupling - Tetra



Z40-00603 Coupling - height adjustable push plate



Z40-00701 Coupling - female - box



Machine options AT Pusher

Z40-00500 Option - wireless control handset



Z40-00505 Option - two speed selector switch



Z41-00501

Option - flashing safety light and motion bleeper



Z42-00500 Option - flashing safety light and motion bleeper



Z40-00502 Option - wheel protectors



Z42-00501 Option - two speed selector switch





Find out more

Contact us today to find out which electric tug from MasterMover can help to improve efficiency and safety in your workplace.

For sales and support please contact:

SELS s.r.o. K AMP 2025/2b 66434, Kuřim, Czech Republic

T +420 721 187 768 E petr.cermak@smartsels.com W www.smartsels.com

